

Excavation ROADWAY SAFETY



Why Are Trenches Dangerous?

A trench is an excavation deeper than it is wide.

Trenches can kill

- Workers can be buried alive
- Cave-ins can result from stresses in walls, nearby moving vehicles and equipment, or spoil piles
- Water can collect in bottom
- Flammable/toxic gases can build up
- Gas from nearby sewer or gas lines can seep into trench

Before digging

- Call electrical, gas, and communications utilities
- Use extreme caution with equipment



Trenches > 4' deep may be confined spaces.

An excavation with formwork 15' or less from a sidewall is also a trench.











Excavation ROADWAY SAFETY



How Do We Prevent Cave-Ins?

Trenches 5 feet or deeper require support.*

Sloping

Soil angled to increase stability

Benching

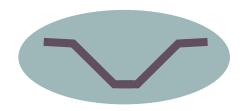
Steps in trench wall

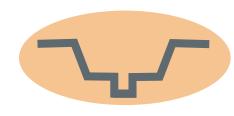
Shoring

 Support system made of posts, wales, struts, and sheeting or hydraulic shoring

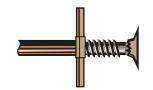
Shielding

Protective frame or box, to protect workers after a cave-in

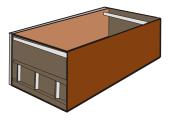




Keep spoil piles away from trench edge







*Unless in stable rock (see definition).



Excavation ROADWAY SAFETY

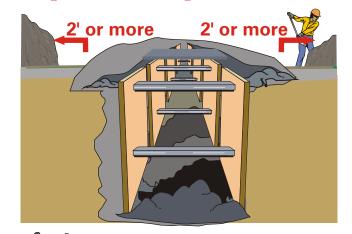


What Else Does Excavation Require?

Employer should designate 'competent person.'

'Competent person' must inspect

- At least daily and beginning of each shift
- After precipitation, a thaw, and other events that could increase hazard
- For disturbed ground, water, toxics, and other hazards
- If walls sag or crack or the bottom bulges
- To keep spoil at least two feet from trench edge
- If there are nearby vibration sources such as railroads or piledriving
- That no worker is more than 25 feet from an exit.





'Competent person' should stop the work if a hazard exists.